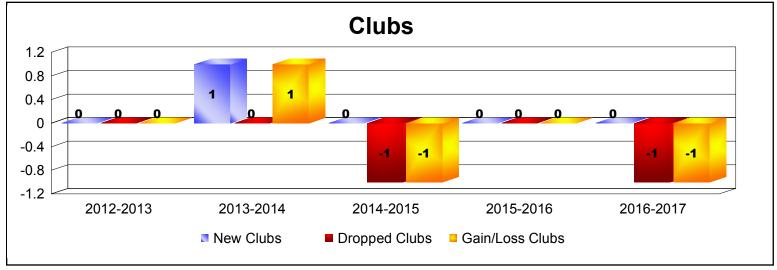
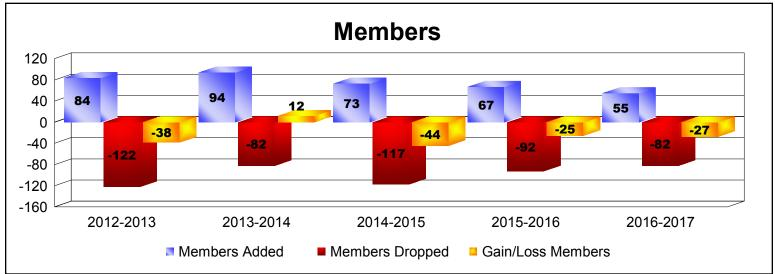
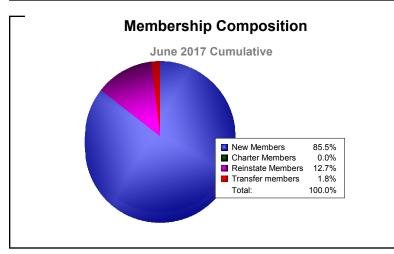
District 24 F

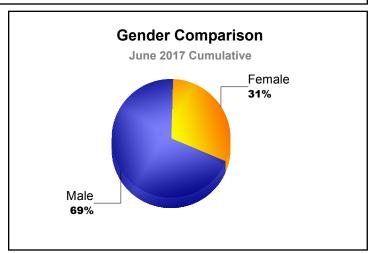
As of June 2017 Cumulative

Year	New Clubs	Dropped Clubs	Gain/ Loss Clubs	New Members	Charter Members	Reinstate Members	Transfer Members	Total Member Added	Total Members Dropped	Gain/ Loss Members
2012-2013	0	0	0	78	0	6	0	84	-122	-38
2013-2014	1	0	1	69	24	1	0	94	-82	12
2014-2015	0	-1	-1	72	0	1	0	73	-117	-44
2015-2016	0	0	0	60	0	7	0	67	-92	-25
2016-2017	0	-1	-1	47	0	7	1	55	-82	-27
Average	0	0	0	65	5	4	0	75	-99	-24









MBR0065 Page 1 of 1 7/21/2017 12:52:45PM